

Role of the Sensors in Powering AI Innovation

Koteswararao Palnati and Amin Shaikh

EasyChair preprints are intended for rapid dissemination of research results and are integrated with the rest of EasyChair.

March 27, 2024

Role of The Sensors in Powering Artificial Intelligence Innovation

Palnati koteswara rao Dept.ofComputerscience&En gineering Parul University Vadodara, India palnatikoteswararao666 @gmail.com Amin shaikh AssistantProfessor,Dept.ofComputer science and Engineering ParulUniversity Vadodara, India <u>amin.shaikh19068@paruluniversity.ac.i</u> n

Abstract—The integral role of sensors in advancing artificial intelligence (AI), emphasizing their crucial contribution to enhancing the capabilities of intelligent systems. Sensors serve as the sensory organs for AI, capturing and processing real-world data to inform decision-making and learning processes. From vision and audio sensors to more sophisticated technologies like lidar and radar, the diversity of sensory inputs greatly enriches the scope of AI applications. This abstract delves into the intricate interplay between sensors and AI, shedding light on how their integration propels innovation, enabling machines to perceive, interpret, and respond to the environment with unprecedented accuracy and efficiency.

INTRODUCTION

The pivotal intersection of sensors and artificial intelligence (AI), highlighting the transformative impact of sensor technologies on advancing the capabilities of intelligent systems. In an era marked by unprecedented technological innovation, sensors act as the critical sensory conduits, enabling machines to perceive and interpret the intricacies of the real world. From traditional vision and audio sensors to cutting-edge lidar and radar systems, the breadth of sensory inputs has expanded, empowering AI to transcend limitations and undertake complex tasks. This exploration seeks to unravel the dynamic synergy between sensors and AI, showcasing how their integration propels the evolution of smart technologies, revolutionizing industries and redefining our interaction with the digital landscape.

A. ProblemStatement

The heart of this investigation lies in the need for a comprehensive understanding and effective resolution of the challenges associated with integrating sensors into artificial intelligence (AI) systems. As sensor technologies advance and find increasing applications in diverse domains, issues such as data integration, calibration, noise reduction, and real-time processing pose significant hurdles. Addressing these challenges is essential to unlock the full potential of AI, ensuring seamless and accurate information assimilation from the physical world.

B. Scope

The scope of this inquiry encompasses a comprehensive exploration of the expansive possibilities and potentialadvancements arising from the integration of sensors in artificial intelligence (AI) systems. With sensor stechnologies evolving rapidly and permeating various industries, there is a broad horizon for enhancing the efficiency, accuracy, and adaptability of AI applications. This study seeks to elucidate the multifaceted scope by investigating areas such as real-time data processing, sensor fusion methodologies, machine learning algorithms tailored for sensor inputs, and the development of AI systems capable of leveraging diverse sensor data. By probing the extensive scope of sensor-AI integration, this research aims to contribute insights that caninform advancements in technology, impacting fields.

I. MOTIVATION

The motivation behind this exploration stems from the profound recognition of the transformative potential that lies in the integration of sensors with artificial intelligence (AI) systems. As technology continues to advance, the synergistic relationship between sensors and AI promises to revolutionize various industries, from healthcare and transportation to environmental monitoring and beyond. The pressing need to overcome challenges in this integration process, such as data complexity and real-time processing, serves as a driving force. In an era where sensor technologies are becoming increasingly sophisticated, understanding how they can seamlessly integrate with AI systems is not only a scholarly pursuit but also a practical necessity. The prospect of overcoming challenges in this integration process, such as optimizing data interpretation and minimizing noise By unraveling these complexities and exploring innovative solutions, the research aims to contribute to the broader technological landscape, fostering advancements that can improve efficiency, accuracy, and adaptability in AI applications.

II. LITERATURE REVIEW

The field of integrating sensors with artificial intelligence (AI) reveals a rich tapestry of research and advancements. Numerous studies underscore the critical role of sensors as the sensory input mechanisms for AI systems, capturing data from the environment and facilitating decision-making processes. Works by emphasize the significance of sensor fusion, highlighting the potential for combining data from various sensors to enhance accuracy and reliability. Additionally, delves into the challenges associated with sensor integration, such as calibration issues and the need for robust real-time processing capabilities. The evolving

response, and robotics. This technology's versatility, coupled with its potential to enhance accuracy and efficiency, underscores its significance in shaping intelligent systems across various industries. Ongoing research aims to refine algorithms, broaden applications, and contribute to the continued evolution of landmark detection.

A. Reasonsforundertakingthe project

The decision to undertake this research is driven by several key factors rooted in the significance and potential impact of the study. Firstly, the growing integration of sensors with artificial intelligence (AI) presents a critical frontier in technology, promising advancements with implications across various domains. Understanding and addressing the challenges inherent in this integration is essential for unlocking the full potential of smart systems. Secondly, the practical applications of sensor-AI integration span diverse industries, including healthcare, transportation, and environmental monitoring, making it imperative to delve into this interdisciplinary field.

III. METHODOLOGY

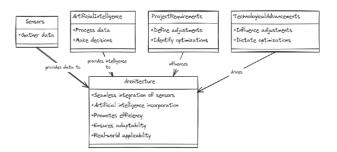
A. Efficiency

It serves as a core rationale for the pursuit of this research, driven by the recognition that the seamless integration of sensors with artificial intelligence (AI) has the potential to significantly enhance the overall effectiveness and performance of intelligent systems. By addressing challenges related to data processing, calibration, and realtime responsiveness, the aim is to streamline the integration process, making it more resource-efficient and operationally effective.

B. DesignGoals

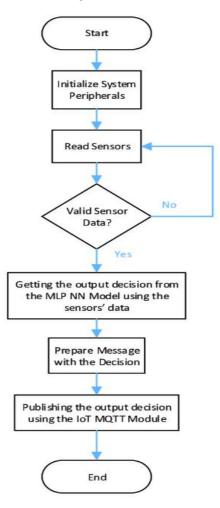
Firstly, the aim is to create a structured learning experience that ensures clarity and accessibility, catering to both novice learners and those with a foundational understanding of the subject. Secondly, the research seeks to foster a hands-on and practical learning environment, encouraging active engagement with the implementation of theoretical concepts. Additionally, the design emphasizes a progressive learning structure that covers fundamental principles of sensor-AI integration before delving into more advanced concepts.

System Architecture



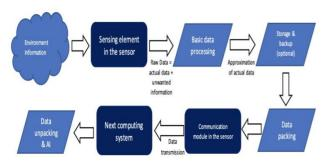


C. Flowdiagram



FlowchartforAI

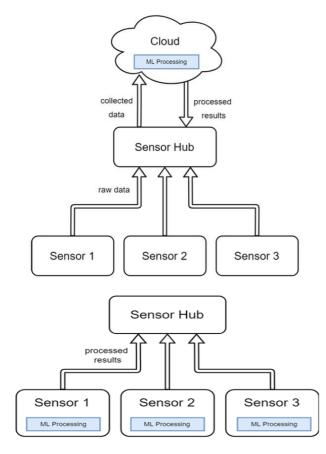
D. Dataflowdiagram



DataFlowDiagramprocess

IV. IMPLEMENTATION

Executing the integration of sensors with artificial intelligence (AI) involves a systematic implementation process. Firstly, establish robust mechanisms for acquiring real-time data from diverse sensors, ensuring effective communication. Implement algorithms for data preprocessing, feature extraction, and data fusion to enhance the quality and relevance of sensor inputs. Develop and train AI models using suitable machine learning or deep learning algorithms, optimizing for performance. Enable real-time inference to allow AI models to make decisions based on incoming sensor data. Integrate decision-making logic to implement actions or generate alerts, tailoring responses to AI insights. Establish communication interfaces for seamless integration with external systems, and create a user-friendly interface for real-time visualization.



V. CONCLUSION

In conclusion, the integration of sensors with artificial intelligence presents a transformative avenue for advancing technology's capabilities across diverse sectors. This exploration, through the systematic design and implementation process, underscores the potential for creating intelligent systems that efficiently harness sensor data for real-time decision-making. By addressing challenges in data preprocessing, AI model training, and seamless integration, this study contributes to the realization of more responsive, adaptive, and secure systems. The deployment and validation phases demonstrate the practical viability of the designed architecture, emphasizing its potential to enhance efficiency and innovation in various applications, from healthcare and transportation to environmental monitoring. As technology continues to evolve, this research provides a foundation for future advancements, paving the way for intelligent systems that effectively leverage the synergy between sensors and artificial intelligence in our interconnected digital landscape.

VI. REFERENCES

- Automated identification of cephalometric landmarks:part 2-Might it be better than human? Hwang HW, Park JH, MoonJH, et al. *Angle Orthod.* 2020; 90:69–76.
- 2. <u>https://journals.plos.org/ploscompbiol/article?id=</u> 10.1371/journal.pcbi.1011194
- Automatic computerized radiographic identification ofcephalometric landmarks. Rudolph DJ, Sinclair PM, CogginsJM. Am J Orthod Dentofacial Orthop. 1998; 113:173–179.
- 4. https://en.wikipedia.org/wiki/Landmark_detection
- 5. <u>https://cs229.stanford.edu/proj2014/Andrew%20</u> <u>Crudge,%20Will%20Thomas,%20Kaiyuan%20Z</u> <u>hu,%20Landmark%20Recognition%20Using%20</u> <u>Machine%20Learning.pdf</u>
- 6. https://pypi.org/project/landmark-detection/
- 7. https://www.baeldung.com/cs/landmark-detection
- <u>https://www.researchgate.net/figure/Data-Flow-Diagram-of-Landmark-Detection_fig1_374997358</u>
- 9. <u>https://www.google.co.in/books/edition/Deep_L</u> <u>earning_in_Object_Recognition_Dete/jkaUDAE</u> <u>ACAAJ?hl=en</u>

Implementationofsensors in ml